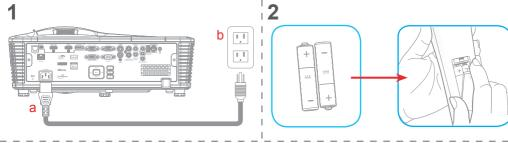
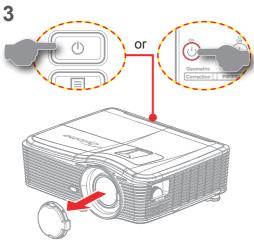
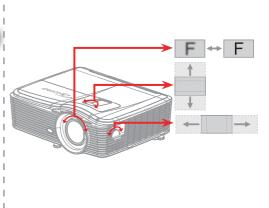
Basic user manual

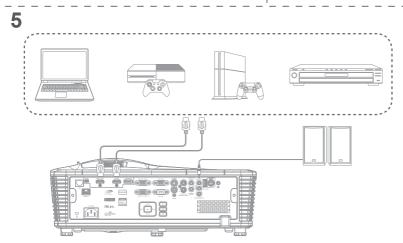








6





Safefy information

- Before operating the projector it is essential to read the full safety information in the user manual. This can be found on our website www.optoma.com
 Do not block any ventilation openings.
- Do not place the projector on an unstable surface. The projector may fall over resulting in injury or the projector may become damaged.

- Do not look into straight into the projector lens during operation. The bright light may harm your eyes.

 Disconnect the power plug from AC outlet if the product is not being used for a long period of time.

 Remove battery/batteries from remote control before storage. If the battery/batteries are left in the remote for long periods, they may leak.





Safefy information

Before operating the

- damaged.

 Do not look into straight into the projector lens during operation. The bright light may harm your Disconnect the power plug from AC outlet if the product is not being used for a long period of it Remove battery/batteries from remote control before storage. If the battery/batteries are left in the re

Basic user manual

Safefy information Before operating the projector it is essential to read the full safety www.optoma.com

Safefy information

- fely information

 Below severing the projector it is essential to read use nonwaw offices containing the projector it is essential to read use nonwaw offices and the severing to the severing to the projector on any severing to not plots any ventilation openings.

 Do not plots any ventilation openings.

 Do not plots any ventilation openings.

 Do not plots the projector on any unable surface. The projector may far changed

 Containing the project of the project is not being use severing the power plot from AC outlet if the product is not being use Remove battery/batteries from remote control before storage. If the battery

Basic user manual

- Before operating the projector it is es www.optoma.com

Safefy information

Safefy information

Before operating the www.optoma.com

- damaged.

 Do not look into straight into the projector lens during operation. The bright light in Disconnect the power plug from AC outlet if the product is not being used for a lo

Safefy information

Before operating the projector it is en www.optoma.com

- WWW.00/Utteacous
 Do not block any ventilation openings.
 Do not place the projector on an unstable surface. The projector may damaged.
 Do not look into straight into the projector less during operation. The tended to the projector of the project
- Basic user manual

Safefy information

Before operating the project www.optoma.com

- Do not block any ventilation opening Do not place the projector on an uni-damaged.

Before operating the projector it is essential to read the full so

- Do not block any ventilation openings.

 Do not place the projector on an unstable surface. The projector may fall over resulting in injuid damaged.

 Do not place the projector projector lens during operation. The bright light may harm you bisconnect the power plug from AC outlet if the product is not being used for a long period of I Remove battleryblatteries from rendo control before storage. If the batteryblatteries are left in the

Safefy information

Before operating the www.optoma.com

symulocities.com
Do not block any vertilation openings.
Do not place the projector on an unstable surface. The projector may fall over resulting in injury
Do not book into straight into the projector lens during operation. The bright light may harm your
Disconnect the power plug from AC outlet if the product is not being used for a long period of it
Remove batterybrateries from remote control before storage. If the battery betteries are left in the re-

- The description of the description on an unstable surface. The projector may fall over resulting in if dismagned to not look into straight into the projector lens during operation. The bright light may harm blaconnect the power plus from AC outlet if the product is not being used for a long period. Remove battlerybutteries from render contribute between It the battlerybutters are left in it.

- Basic user manual

Safefy information

Before operating the projector it is es www.optoma.com

- damaged.

 Do not look into straight into the projector lens during operation. The bright light may harm your ey Disconnect the power plug from AC outlet if the product is not being used for a long period of time. Remove batter/batteries for memote control before storace. If the batter/batteries are left in the remove.

Before operating the p www.optoma.com

- Thankholdson.

 The projector may relate to perfige.

 Do not place the projector on an unable eurlace. The projector may fall over resulting in injury or damaged.

 Do not look into straight too the projector less during operation. The bright light may harm your reg

 Do not look into straight too the projector less during operation. The bright light may harm your reg

 Remove balletry/balleties from remole control before storage. If the balletry/balleties are left in the nence

Safefy information

- Do not block any ventilation openir Do not place the projector on an ur
- aight into the projector lens during operation. The bright light m wer plug from AC outlet if the product is not being used for a lor

- Basic user manual
- Safefy information www.optoma.com
- damaged.

 Do not look into straight into the projector lens during operation.

 Disconnect the power plug from AC outlet if the product is not be Remove battery/batteries from remote control before storage. If the
- Basic user manual
- Before operating the www.optoma.com

- Safefy information www.optoma.com

Basic user manual

- Before operating the www.optoma.com

Safefy information

- Before operating the www.optoma.com

aight into the projector lens during operation wer plug from AC outlet if the product is not b

- Safefy information www.optoma.com
- - ght into the projector lens during operation.

Basic user manual Safefy information

www.optoma.com

- Do not block any ver Do not place the proj damaged

Safefy information

Before operating the www.optoma.com

- Do not block any ventilation openings.
 Do not place the projector on an unstable surface. The projector m damaged.
 Do not look into straight into the projector lens during operation. Tr

afefy informatio

Basic user manual

- www.optoma.com
- usingget.

 Do not look into straight into the projector lens during operation. The bright light may harm your ey Disconnect the power plug from AC outlet if the product is not being used for a long period of the Remove battery/blatteries from remote control before storage. If the battery/blatteries are left in the remo

- Before operating th www.optoma.com
- With additionables.

 Do not block any eventiation opening.
 Do not block any eventiation opening.
 Do not block any eventiation opening.
 Do not block any eventiation of the projector on an untable surface. The projector may fall over resulting in injury or damaged.
 Do not book to standing link to the projector ferm during openation. The bright light may harm your eye Disconnect the power page from AC outlet if the product is not being used for a long period of time.

 The projector is the projector of the projector is not being used for a long period of time.

